

## Types 2074, 2174 & 2274 **Digital Industrial Gauge**

## **FEATURES**

MASHCROF

FM

LOOK FOR THESE AGENCY MARKS ON OUR PRODUCTS

\*3" Case Only

On 24

- A Multi-Functional Digital Gauge with **Optional:**
- 4-20mA Output - (1) or (2) SPDT Switches
- 1/4% Full Scale Terminal Point Accuracy (.13% BFSL)
- IP 65 Weatherproof Case
- Three Case Options: Stainless Steel, Fiberglass Reinforced Thermoplastic or Aluminum
- Extra Large Display
- Intrinsically Safe, Class 1, Div. 1
- Easy-to-Use Menu Options: (all password protected)
- Five Backlite Display Options
- Twelve Engineering Units
- Menu Configure Feature
- Update Rate
- Dampen Rate
- Auto-Off

## At last, a multi-functional gauge from the experts in pressure measurement.

When any combination of local indication, a 4-20mA signal and switching are required to meet your needs, the Ashcroft® digital industrial gauge provides the solution.

## **PRODUCT SPECIFICATIONS**

Type: 2074 (battery), 2174 (loop), 2274 (line) Accuracy: .25% Full Scale, terminal point Case Size: 3". 4½"

Case Material: 3" SS, 41/2" fiberglass reinforced thermoplastic or black epoxy coated aluminum

Case Encl. Rating: Weatherproof, IP65 Wetted Materials: 17-4 SS (sensor), 316SS (socket)

Socket Size: ¼ or ½ NPT, JIS, DIN, SAE, (½ NPT only

with 4½" case, others on application) Socket Location: Lower, 3, 9 and 12 o'clock

Ranges: Vac. thru 20,000 psi (see engineering units below for other units)

Operating Temp.: 14/140°F (-10/60°C)

Temp. Error (Zero & Span): .04%/°F (<.02%°F Typical) Storage Temp.: -4/158° (-20°/70°F)

HOW TO ORDER (Typical example)

## DISPLAY Type: LCD

Display Digits: Five (5)

Character Height: 3" case: .60", 41/2" case: .88"

Backlite: Optional

## Bar Graph: Yes

Battery Life: 3">1000 hrs., 4½">3600 hrs. Agency Approvals:

(FM, CSA optional), CE (3" case only), FM (Intrinsically Safe Class 1, Div. 1 optional), CSA and CENELEC

## **KEYPAD FUNCTIONS**

- On/Off: Manually turns unit on and off (auto off options in menu)
- Zero/Clear: Zeros display or clears min. and max. values when displayed
- Min/Max ▼ (down) Arrow Key: Stores min and max values, arrow key allows for scrolling thru menu items
- Menu Key: Provides access to menu options
- Backlite (up) Arrow Key (Backlite optional): Manually turns backlite on and off (auto off options in menu), arrow key allows for five menu options. ▲ (up) arrow key allows for scrolling thru menu options
- Enter: Selects items in the menu

## MENU MODE

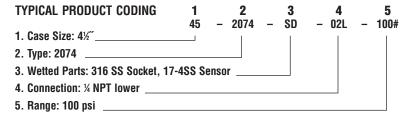
- Engineering Units: 10 units of measurement are available; psi, In. H<sub>2</sub>O (with three temp. options: 20°C, 60°F, 4°C\*), Ft. H<sub>2</sub>O, mPa, mBar, kPa, kg/cm<sup>2</sup>, Bar, inHg and mmHg
- Configuration Mode (Config): Allows for changes to default settings of gauge including zero disable feaure
- Bar Graph (Graph): Allows for adjustment of bargraph and 4-20 (optional feature)
- Auto Off (Off): Allows for changes to auto off of gauge, five options: Never, 2 min., 5 min., 15 min., 30 min.
- Update Rate (Update): Four options: 100 ms, 200 ms, 500 ms, 1 sec
- Dampening (Damp): Six options: None, average, 2, 4, 6, 8 times per 100ms
- Backlite: Five options: Never, 10 sec., 30 sec., 1 min., 5 min.
- Field Recalibration: Allows for recalibration of zero, midscale and span (password protected

## **OPTIONS**

4-20mA Display: 12-36 Vdc, mA with unlimited turndown (within gauge range)

Line Powered: 12-36 Vdc, 2VA max.

Switching\*: (1) or (2) SPDT switches,(max. contact 30Vdc, 1 amp, 125Vac .5 Amp), Switches adjustable to 100% of range





All specifications are subject to change without notice. All sales subject to standard terms and conditions. © Ashcroft Inc. 2011 02/11

Ashcroft Inc., 250 East Main Street, Stratford, CT 06614 USA Tel: 203-378-8281 • Fax: 203-385-0408 email: info@ashcroft.com • www.ashcroft .com



OPTIONS

Bar graph % of full scale range

## THE MULTI-FUNCTIONAL SOLUTION SAVES MONEY, TIME AND SPACE ...

- > Battery powered local indication standard
- > Optional 4-20mA output with turndown adjustable within range of gauge\*
- > Optional line powered (12-36 Vdc)
- > Optional (1) or (2) SPDT switches with deadband adjustable to pressure range of gauge \*Accuracy based on full scale range of gauge

## The benefit, one digital pressure gauge replaces three instruments... mechanical pressure gauge, transducer and switch

- Saves installation costs
- Saves on instrument costs
- Save on additional pipe cut-out(s)
- > Save space

## **INDUSTRY LEADING FEATURES Rugged design**

- > Three case styles: all welded stainless steel, fiberglass reinforced thermoplastic or cast aluminum case
  - Weatherproof, NEMA4, IP 65 case
  - SS and aluminum case offered with FM certification, Class 1, Div. 1
- > Polyester window protects display from damage
- > Strain relief to protect wiring while replacing batteries

## **Industry leading display**

- > Extra large display height of .88" (4½" case)
- > Five digit display
- > 12 units of measure
- > % of range bar graph

## Safety

▶ Meets ASME B40.7

- > Pressure range on keypad and bar graph reduces accidental overpressure
- Proof pressure = 2X gauge range

or maximum pressure gauge measured by

#### **Breakthru AccuSeal<sup>s</sup>** Gauge Isolator

Integral to gauge

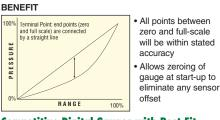
Virtually eliminates process dead-leg

 Eliminates need for standard diaphragm seal Eliminating seal reduces temperature error

# Types 2074, 2174 & 2274 Digital Industrial Gauge

## What you should know about digital gauge accuracy... Terminal Pointversus Best Fit Straight Line Accuracy.

## Ashcroft Type 2070 Digital Gauge with Terminal Point Accuracy



# Competitive Digital Gauges with Best Fit Straight Line (BFSL) Accuracy



## Linearity error minimized by "best" fitting a straight line to a non-linear curve BFSL gauges may have a zero offset at calibration that must be maintained to ensure accuracy throughout range

#### Description Case Size Code **Case Options** Aluminum Case (black epoxy coated) AY 4½″ only (Glass reinforced thermoplastic case standard) EC Electropolished Case 3" only (Brushed SS case standard) Switch Options (1) SPDT Switch (12-36Vdc) 3″, 4½″ U1 (2) SPDT Switch (12-36Vdc) U2 3″, 4½ Line Power with 4-20mA output 3″, 4½ A0 (Line power (Type 2274) required for switching options.) (Terminal blocks standard with 41/2" case.) (Flying leads standard with 3") Wiring Options Flying leads (Terminal blocks standard ΕN 4½" with 4½" case.) Flving leads standard with 3" case. **Keypad Options** Backlite BI 3". 4½" Miscellaneous Options Battery Backup BK 3". 4½" (Battery standard with Type 2074) (Available with Types 2174 & 2274) Weatherproof ABS Gauge Carrying Case S7 3″ only Protective Rubber Boot (black) B1 3" only Protective Rubber Boot (orange) B2 3" only Protective Front Cover PP 3" only AccuSeal<sup>sm</sup> (½ NPT lower only) SU 4½" only

### PROBLEM

- Re-zeroing gauge may invalidate published accuracy specification
- · Zero offset at start-up may be the result of either:
- BFSL Calibration
- Zero Drift



## **ISO 9001** REGISTERED FIRM **BULLETIN DIG-1**

All specifications are subject to change without notice. All sales subject to standard terms and conditions. © Ashcroft Inc. 2011 02/11

overpressure

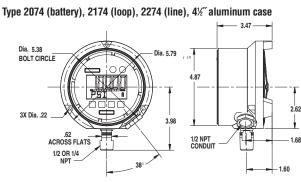
Ashcroft Inc 250 Fast Main Street Stratford CT 06614 USA Tel: 203-378-8281 • Fax: 203-385-0408 email: info@ashcroft.com • www.ashcroft .com

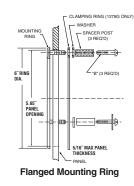
pressure range)



# Types 2074, 2174 & 2274 Digital Industrial Gauge

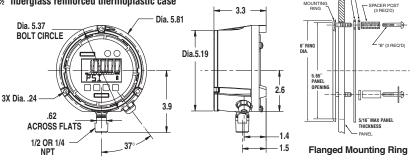
## DIMENSIONS



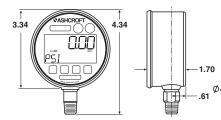


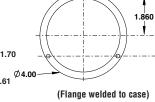
WASHER

Type 2074 (battery), 2174 (loop), 2274 (line), 4%<sup>°</sup> fiberglass reinforced thermoplastic case



## Type 2074 (battery), 2174 (loop), 2274 (line), 3" stainless steel case





Ø.17

## PRESSURE RANGES

psi	in.Hg (vacuum)	Comp. (psi)	mmHg (pressure)	in.Hg (pressure)	in. H₂O	mBar	ft. H₂O	mPa	kPa	Bar/ KSC
15	30	-15/0/15	800	30	400	1000	60	1	100	1
30		-15/0/30	1000	60	800	1500	160	1.6	160	1.6
60		-15/0/60	2000	100	1000	2000	200	2.5	250	2.5
100		-15/0/100	3000	160		2500	300	4	400	4
160			5000	200		4000	400	6	600	6
200			10,000	300		5000	600	10	1000	10
300				400		6000	1000	16	1600	16
600				600		10,000		25	2500	25
800				800		15,000		40	4000	40
1000						20,000		60	6000	60
1500								100	10,000	100
2000								140	16,000	160
3000									25,000	250
5000									40,000	400
8000									60,000	600
10,000									100,000	1000
15,000									140,000	1400
20,000										

All specifications are subject to change without notice. All sales subject to standard terms and conditions. @ Ashcroft Inc. 2011 02/11

Ashcroft Inc., 250 East Main Street, Stratford, CT 06614 USA Tel: 203-378-8281 • Fax: 203-385-0408 email: info@ashcroft.com • www.ashcroft .com

